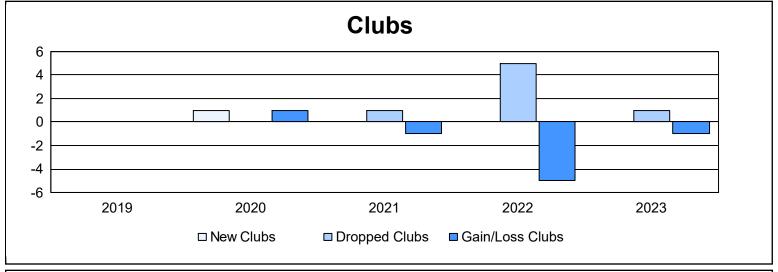
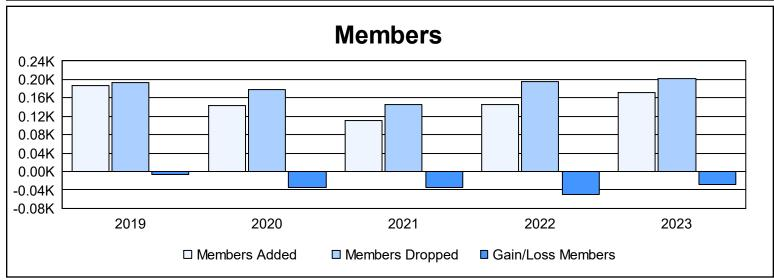
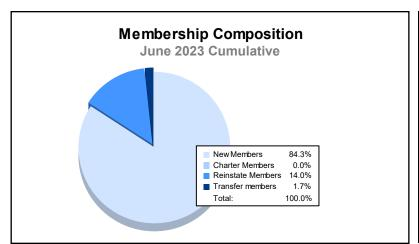
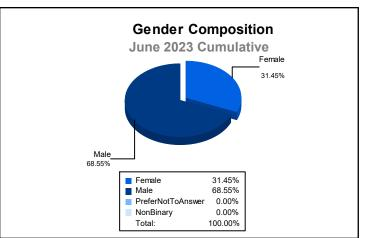
District 37 As of June 2023 Cumulative

Year	New Clubs	Dropped Clubs	Gain/ Loss Clubs	New Members	Charter Members	Reinstate Members	Transfer Members	Total Member Added	Total Members Dropped	Gain/ Loss Members
2018-2019	0	0	0	169	0	12	6	187	193	-6
2019-2020	1	0	1	110	20	6	7	143	177	-34
2020-2021	0	1	-1	100	0	6	5	111	145	-34
2021-2022	0	5	-5	130	1	7	8	146	196	-50
2022-2023	0	1	-1	145	0	24	3	172	201	-29
Average	0	1	-1	131	4	11	6	152	182	-31









MBR0065 Page 2 of 2 5/10/2024 0:28:52PM